

Edward Devotion School - Lower

School Staff Spring 2018



Report created by Panorama Education



Summary

| Topic Description | Results | Compa | Comparison | |
|--------------------------------|-----------------------------------|----------------------------|-----------------------------------|--|
| District Climate | 38% ▲1 since last survey | 44% 48% | K - 8 Brookline Public Schools | |
| Educating All Students | 76% • 2 since last survey | 69% 71% | K - 8 Brookline Public Schools | |
| Feedback | 16% • 2 since last survey | 21% 26% | K - 8 Brookline Public Schools | |
| Professional Learning | 30% 0 since last survey | 35% 36% | K - 8 Brookline Public Schools | |
| School Climate | 49% ▼8 since last survey | 60% 64% | K - 8 Brookline Public Schools | |
| School Leadership | 30% ▼25 since last survey | 43 % 49 % | K - 8 Brookline Public Schools | |
| Staff-Family Relationships | 59% ▼11 since last survey | 68% 69% | K - 8 Brookline Public Schools | |
| Staff-Leadership Relationships | 41% ▼ 14 since last survey | 58% 62% | K - 8 Brookline Public Schools | |



Teaching Efficacy

65%

61% K - 8

0

64% Brookline Public Schools

since last survey

61 responses



District Climate

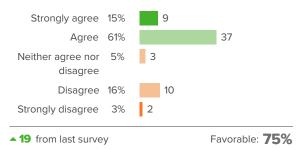
Your average Change since last survey 61 responses

K - 8 Grouping average:

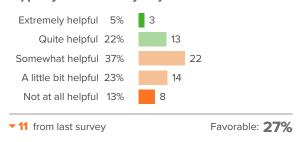
District average: 48% Brookline Public Schools

How did people respond?

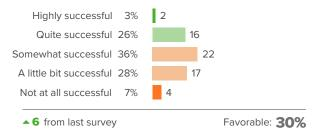
Q.1: At work I have the opportunity to do what I do best every day.



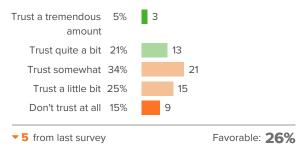
Q.2: How helpful are district leaders in providing the support you need to do your job well?



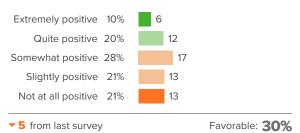
Q.3: How successful are district leaders in communicating important information to staff?



Q.4: To what extent do you trust the district leaders to do what they say they will do?



Q.5: Overall, how positive is the working environment



in the district as a whole?



Educating All Students

Your average Change
76%

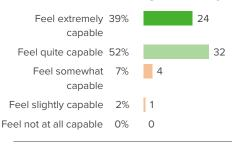
61 responses since last survey

K - 8 Grouping average: **69%** K - 8

District average: **71%** Brookline Public Schools

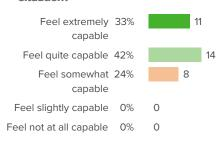
How did people respond?

Q.1: To what extent do you feel capable of interacting with students at this school who are from a different racial and/or cultural background from your own?



▲8 from last survey Favorable: **92%**

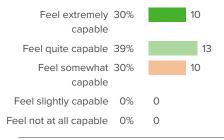
Q.2: When an issue of diversity arises in your class, to what extent do you feel capable of addressing the situation?



▼ 13 from last survey

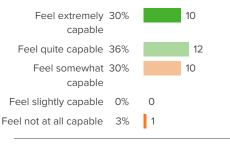
Favorable: 76%

Q.3: To what extent do you feel capable of incorporating material about people from different racial or cultural backgrounds into your curriculum?



▲ 9 from last survey Favorable: **70%**

Q.4: To what extent do you feel capable of having conversations about race with your students?



▲ 6 from last survey

Favorable: 67%



Feedback

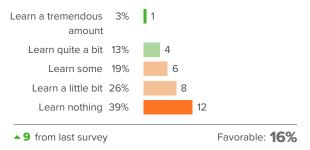
Your average Change 16% since last survey 61 responses

K - 8 Grouping average:

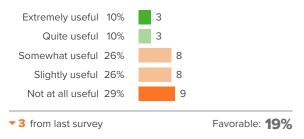
District average: **26%** Brookline Public Schools

How did people respond?

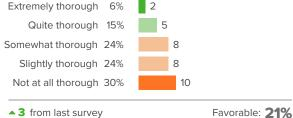
Q.1: How much do you learn from the teacher evaluation processes at your school?



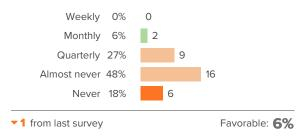
Q.2: How useful do you find the feedback you receive on your teaching?



Q.3: At your school, how thorough is the feedback you receive in covering all aspects of your role as a teacher?



Q.4: How often do you receive (formal or informal) feedback on your teaching?





Professional Learning

Your average Change

30%

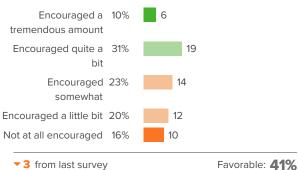
61 responses since last survey

K - 8 Grouping average: **35%** K - 8

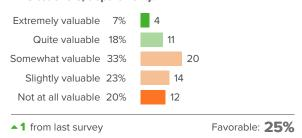
District average: **36%** Brookline Public Schools

How did people respond?

Q.1: At this school, to what extent are your ideas and suggestions for improvement encouraged?

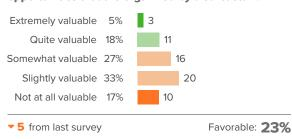


Q.2: How valuable are the professional development opportunities that are organized by this school (or, for BHS teachers, department)?

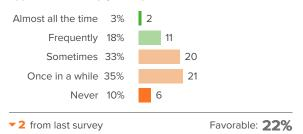


Tom last survey

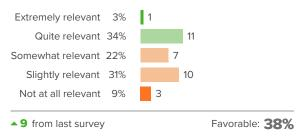
Q.3: How valuable are the professional development opportunities that are organized by district staff?



Q.4: How often do your professional development opportunities help you explore new ideas?



Q.5: How relevant have your professional development opportunities been to the content that you teach?





School Climate

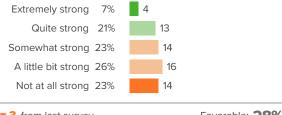
Your average Change 49% since last survey 61 responses

K - 8 Grouping average: **60%** K-8

> District average: **64%** Brookline Public Schools

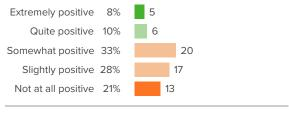
How did people respond?

Q.1: To what extent does this school have a strong sense of community?



▼3 from last survey Favorable: 28%

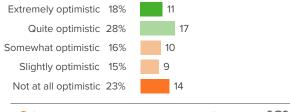
Q.2: Overall, how positive is the working environment at this school?



7 from last survey

Favorable: 18%

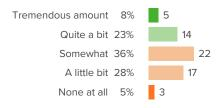
Q.3: How optimistic are you that this school will continue to improve?



▼3 from last survey

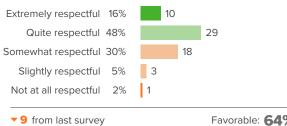
Favorable: 46%

Q.4: To what extent is there a culture of collaboration among educators in their school?



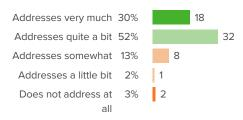
Favorable: 31%

Q.5: How respectful are the relationships between staff and students at this school?



Favorable: 64%

Q.6: How well does this school address matters related to students' socioeconomic status?

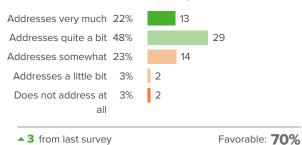


▲ 10 from last survey

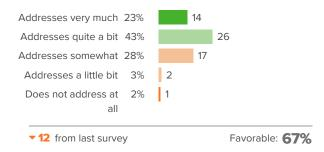
Favorable: 82%



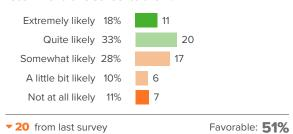
Q.7: How well does this school address matters related to students' race/ethnicity?



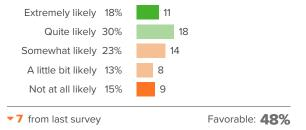
Q.8: How well does this school address matters related to students' disabilities?



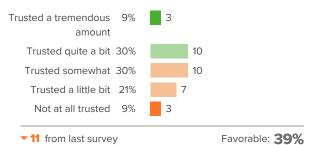
Q.9: If a friend or colleague were looking for a school to send their children, how likely would you be to recommend this school to them?



Q.10: If a friend or colleague were looking for a teaching job, how likely would you be to recommend this school to them?



Q.11: To what extent are teachers at this school trusted to teach in the way they think is best?





School Leadership

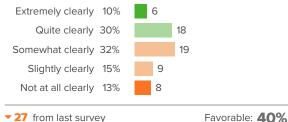
Your average Change since last survey 61 responses

K - 8 Grouping average:

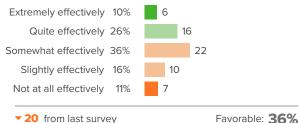
District average: **49%** Brookline Public Schools

How did people respond?

Q.1: How clearly do school leaders communicate and reinforce their goals for this school?

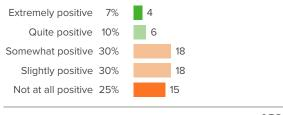


Q.2: How effectively do school leaders communicate important information to staff?



▼ 20 from last survey

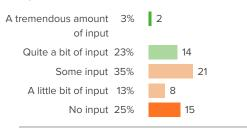
Q.3: How positive is the culture of this school?



▼ 48 from last survey

Favorable: 16%

Q.4: When the school (or, for BHS teachers, department) makes important decisions, how much input do staff members have?



▼6 from last survey

Favorable: 27%



Staff-Family Relationships

Your average

Change

59%

61 responses

since last survey

K - 8 Grouping average:

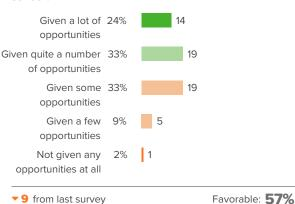
58% K

District average: 69

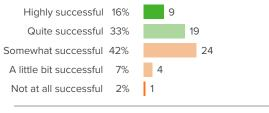
69% Brookline Public Schools

How did people respond?

Q.1: To what extent are parents/guardians given opportunities to be meaningfully involved at this school?



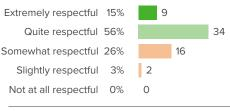
Q.2: How successful is this school in communicating with students' families?



▼ 19 from last survey

Favorable: 49%

Q.3: At this school, how respectful are the parents towards you?



▼6 from last survey

Favorable: 70%



Staff-Leadership Relationships

Your average Change since last survey 61 responses

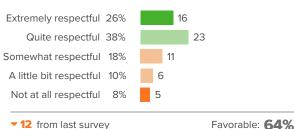
K - 8 Grouping average:

District average: **62%** Brookline Public Schools

Q.2: How much trust exists between school leaders

How did people respond?

Q.1: How respectful are this school's leaders towards you?



A tremendous amount

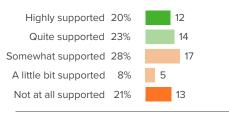
and staff?

Quite a bit of trust 15% Some trust 30% A little bit of trust 26% No trust 21% 13

▼ 18 from last survey

Favorable: 23%

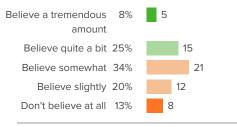
Q.3: To what extent do you feel supported by this school's leaders?



▼ 15 from last survey

Favorable: 43%

Q.4: To what extent do you believe this school's leaders will do what they say they will do?



▼ 13 from last survey

Favorable: 33%



Teaching Efficacy

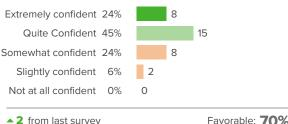
| Your average | Change | | |
|--------------|-------------------|--|--|
| 65 % | 0 | | |
| 61 responses | since last survey | | |

K - 8 Grouping average:

District average: 64% Brookline Public Schools

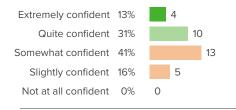
How did people respond?

Q.1: How confident are you that you can meet the learning needs of students with disabilities?



Favorable: 70%

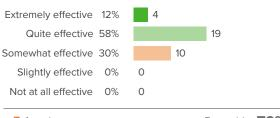
Q.2: How confident are you that you can move through material at a pace that works well for each of your students?



▼ 4 from last survey

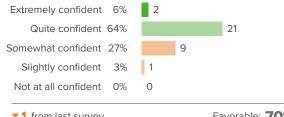
Favorable: 44%

Q.3: How effective do you think you are at managing particularly disruptive classes?



▼5 from last survey Favorable: 70%

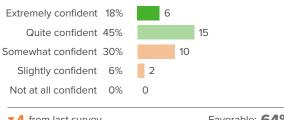
Q.4: How confident are you that you can engage students who typically are not motivated?



▼1 from last survey

Favorable: 70%

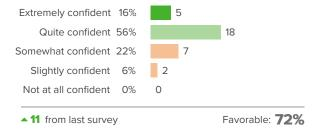
Q.5: How confident are you that you can meet the learning needs of students whose first language is not **English?**



4 from last survey

Favorable: 64%

Q.6: How confident are you that you can meet the learning needs of your most advanced students?







Other questions

| How did people respond? | |
|-------------------------|--|

